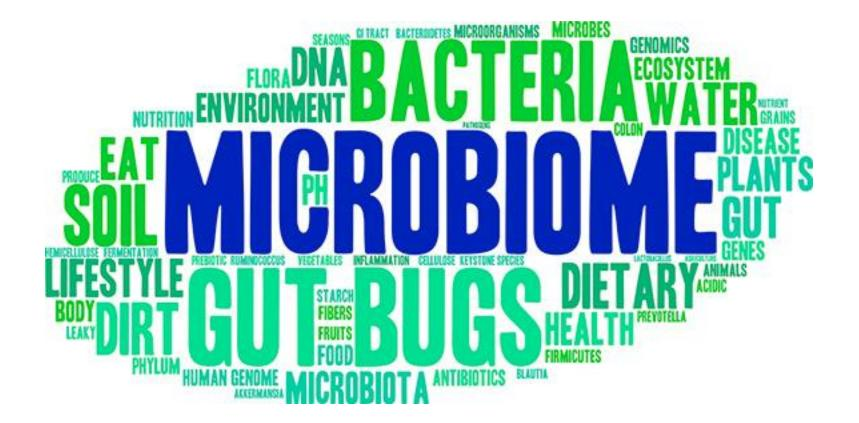
### Chronic Viral Infections vs. Our Immune System: Revisiting our view of viruses as pathogens

Tiffany A. Reese Assistant Professor Departments of Immunology and Microbiology

# Challenge your idea of classic viral infection and disease

- Define the microbiome and the virome
- Brief background on persistent viruses
- Illustrate how viruses change disease susceptibility
  - mutualistic symbiosis
  - gene + virus = disease phenotype
  - virome in immune responses

# Bacteria-centric view of the microbiome



### The microbiome defined

Definition of microbiome – Merriam-Webster

1 :a community of microorganisms (such as bacteria, fungi, and viruses) that inhabit a particular environment and especially the collection of microorganisms living in or on the human body

2 : the collective genomes of microorganisms inhabiting a particular environment and especially the human body

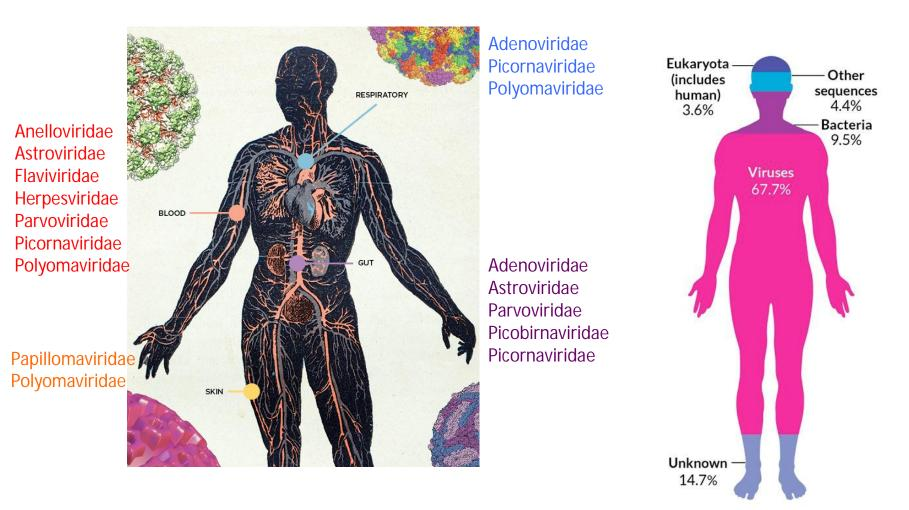
Virome

- ➢ Viral component of the microbiome
- Includes both commensal and pathogenic viruses
- Viruses that infect host cells
- Virus-derived elements in host chromosomes
- > Viruses that infect other organisms in the body e.g. phage/bacteria

### Viruses are everywhere!

- "intracellular parasites with nucleic acids that are capable of directing their own replication and are not cells" Roossinck, Nature Reviews Microbiology 2011.
- Viruses infect all living things.
- We are constantly eating and breathing viruses from our environment
- Only a small subset of viruses cause disease.
- We even carry viral genomes as part of our own genetic material!

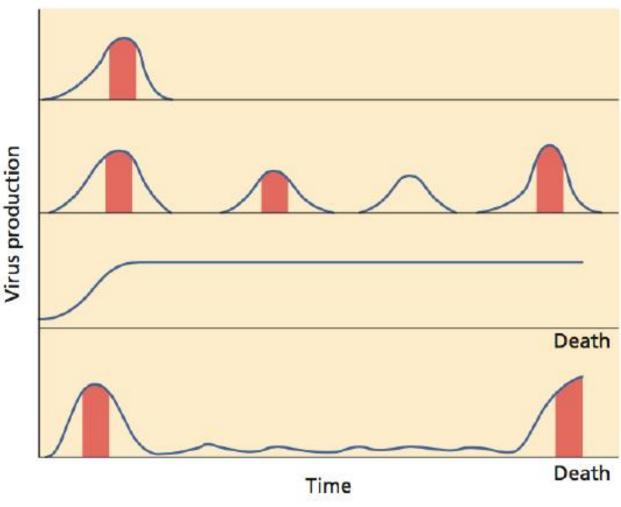
### Diverse viruses all over the body



https://www.sciencenews.org/article/vast-virome

http://www.the-scientist.com/?articles.view/articleNo/47291/title/Viruses-of-the-Human-Body/

### **General Patterns of Viral Infection**



Examples

Acute Influenza virus Rhinovirus Latent Herpes Simplex virus 1 & 2 Epstein Barr virus

Persistent asymptomatic lymphocytic choriomeningitis virus

Persistent - Pathogenic HIV

Why reactivate?

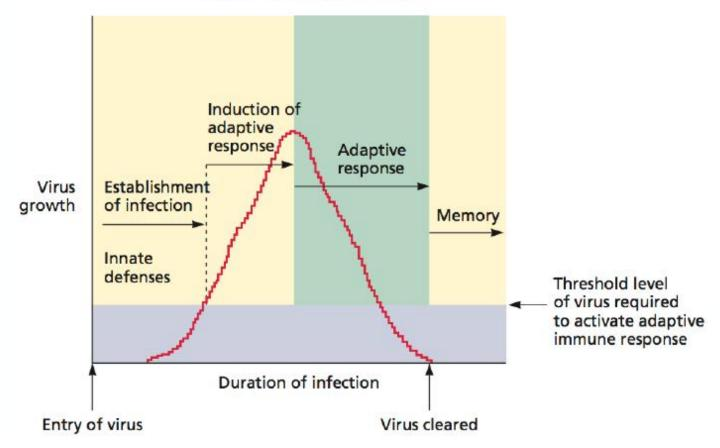
Principles of Virology

### Acute Viral Infection

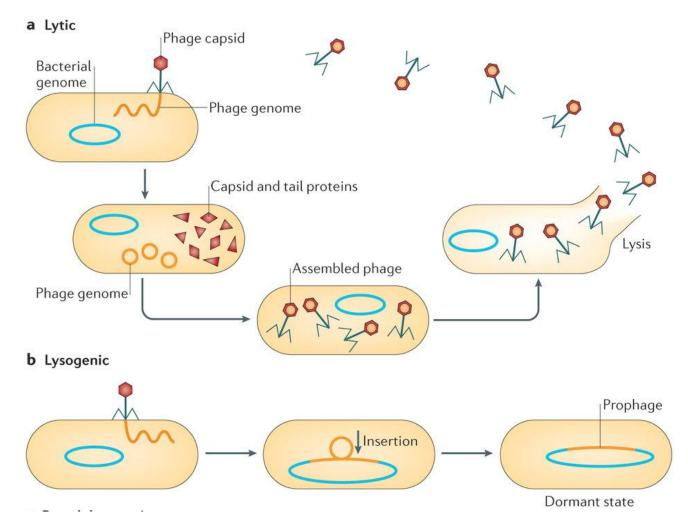
- rapid onset of viral production
- short and sometimes severe course of disease
- production of a large amount of virus
- immune clearance usually within ~2 weeks

### Typical acute infection

Rapid and self-limiting

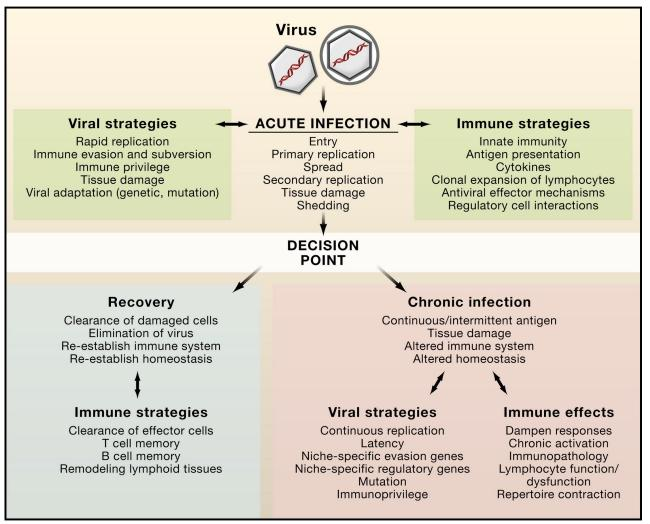


# Basic virus replication – phage and bacteria



http://www.nature.com/nrmicro/journal/v13/n10/full/nrmicro3527.html

# Persistent infection is a balancing act between the virus and the host




Virgin, et al. Cell 2009 http://www.sciencedirect.com/science/article/pii/S0092867409007831

### Characteristics of persistence

- Occurs when primary infection is not cleared
- Usually occurs after a period of acute replication
- Evasion of sterilizing immunity
  - What is sterilizing immunity?
- Immune system must limit viral replication to an 'acceptable' level such that damage to tissues is limited.
- Latency allows survival of genomes integrated into DNA or as nuclear episomes without continuous replication
- Persistence in specialized niches e.g. Herpes simplex virus in neurons

# Persistent viral infection is a balancing act between the virus and the host

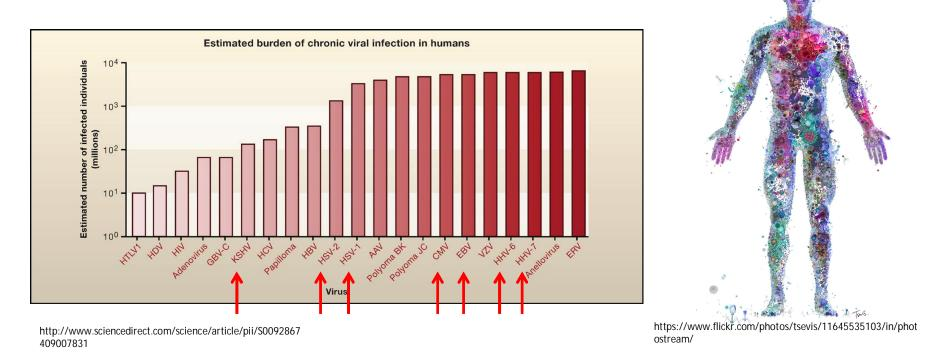
- Chronic infection is dynamic
- All of us are infected with 8-12 chronic viruses
- The most successful persistent viruses cause little damage to the host
- Persistence usually reflects a longterm evolutionary relationship
- What happens when the immune system is compromised?



# The most successful persistent viruses cause little disease

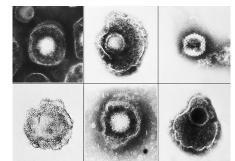
			Disease during Chronic Infection		
Virus, Primary Nucleic Acid, Estimated Percent of Humans Infected	Major Site of Persistence (Organ or Cell)	Acute Infection Examples	Within Normal Hosts	Within Immunocompromised Hosts	References
Endogenous retrovirus- es (ERV), DNA, 100%	All	Not applicable	Unknown	Unknown	Seifarth et al., 2005; Virgin, 2007b
Anellovirus/Circovirus, DNA, 90%–100%	Many tissues	Unknown	Unknown	Unknown	Davidson and Shulman, 2008; Ninomiya et al., 2008; Hino and Miyata, 2007
Human herpesvirus 6 (HHV-6), DNA, >90%	Lymphocytes?	Roseola	Unknown	Meningoencephalitis, sec- ondary infections, immuno- modulatory?	Straus, 2000; Yamanishi et al., 2007
Human herpesvirus 7 (HHV-7), DNA, >90%	Lymphocytes?	Roseola	Unknown	Unknown	Straus, 2000; Yamanishi et al., 2007
Varicella zoster virus (VZV), DNA, >90%	Sensory ganglia neurons and/ or satellite cells, lymphocytes	Chicken pox	Herpes zoster	Disseminated disease, hepa- titis, pneumonitis	Zerboni and Arvin, 2008; Straus, 2000
Cytomegalovirus (CMV), DNA, 80%–90%	Myelomonocytic cells	Mononucleosis	Rare	Disseminated disease, vas- culitis, pneumonitis, retinitis, hepatitis, gastroenteritis, meningoencephalitis	Mocarski et al., 2007
Epstein-Barr virus (EBV), DNA, 80%-90%	Pharyngeal epithelial cells, B cells	Mononucleosis	Burkitt's lymphoma, nasopharyngeal carci- noma, non-Hodgkin's lymphoma	CNS lymphomas, oral hairy leukoplakia, lymphoproliferative disease	Rickinson and Kieff, 2007; Straus, 2000; Kieff and Rickinson, 2007

### Herpesviruses as part of our virome



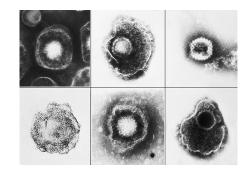
- We all harbor ~10 chronic viral infections
- > Every single one of us is infected with at least one herpesvirus
- Herpesviruses can be both harmful and beneficial to the host
- "Virus-plus-host gene" effects on disease phenotypes
- Virome influences the host in ways independent of classic viral disease
- Immune system is not static; dynamic equilibrium with components of the microbiome

### Herpesviruses – key features



- Large enveloped double stranded DNA virus
- Found in all vertebrates examined
- Narrow host range
- In mammals they likely coevolved during speciation
- Infection persists for life and is never cleared
- Establishes *noncytopathic* infection with limited viral gene expression and no virus production <u>Latency</u>
- Genome maintenance in the nucleus as an episome
- Ability to turn on replication-associated genes leading to viral progeny production – <u>Reactivation</u>

### Herpesviridae



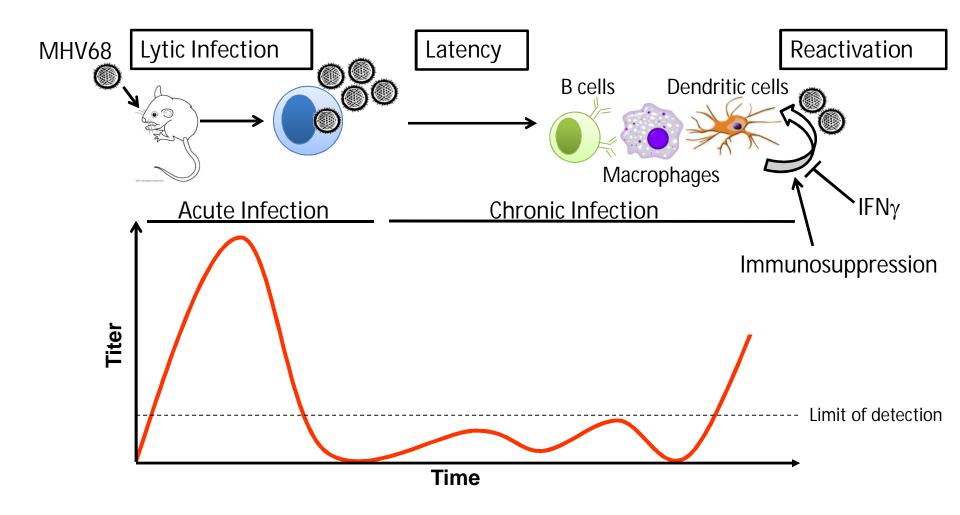
		lymphocryptovirus (γ1)	EBV	B cells, ?
	Gammaherpesvirinae	rhadinovirus (γ2)	KSHV MHV68	B cells, endothelial cells B cells, macs, DCs
Herpesviridae	Betaherpesvirinae	cytomegalovirus	CMV (HHV5)	Monocytes, lymphocytes, ?
		roseolovirus	HHV6	T cells, ?
	Alphaherpesvirnae	simplexvirus varicellovirus	HSV-1, HSV-2	neurons
		mardivirus	VZV MDV	neurons

# Diseases associated with gammaherpesvirus infection

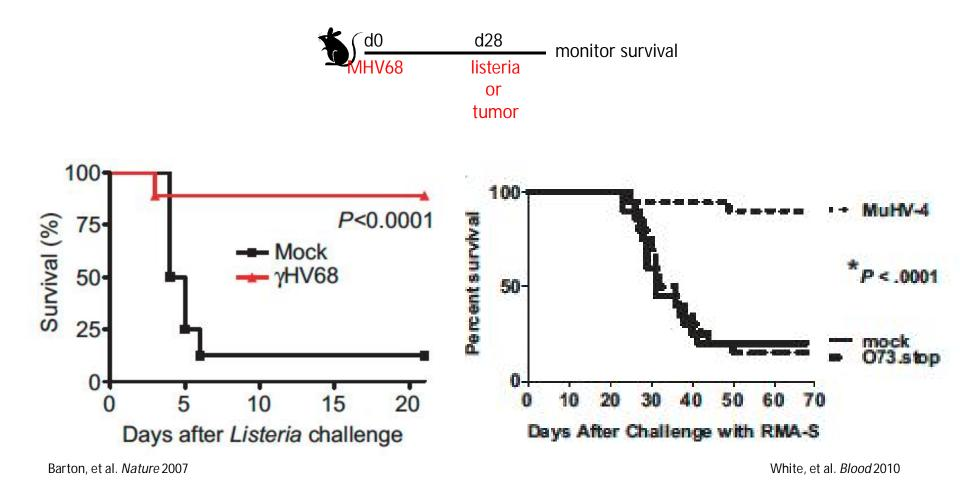
- Kaposi's sarcoma-associated herpesvirus (KSHV)
  - Kaposi's sarcoma
  - Primary effusion lymphoma
  - Multicentric Castleman's disease

- Epstein Barr Virus
  - mononucleosis
  - Lymphomas including Burkitts lymphoma
  - Nasopharyngeal and gastric carcinomas

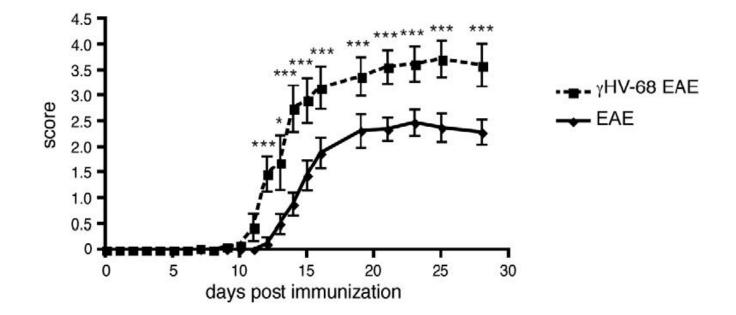
## Murine gammaherpesvirus-68 (MHV68 or $\gamma$ HV68) establishes latent infection.



### Mutualistic symbiosis – a herpesvirus protects infected mice from lethal bacterial or tumor challenge.

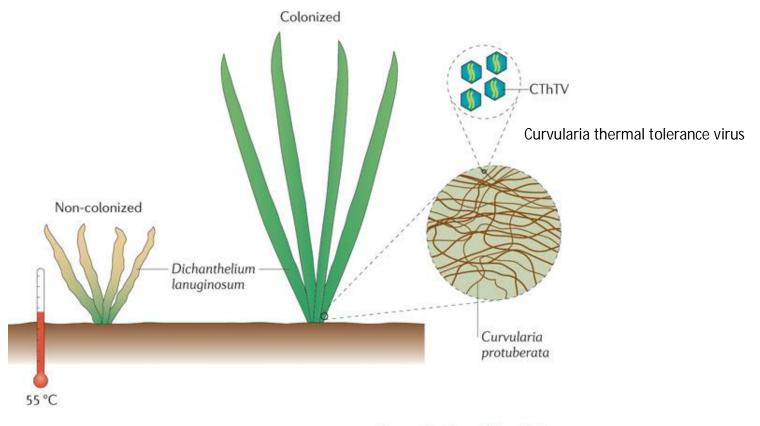


# Herpesviruses aren't always good for you!



Murine gammaherpesvirus-68 infection exacerbates EAE in mice (a model of multiple sclerosis)

# Many examples in the eukaryotic world of mutualistic symbiosis

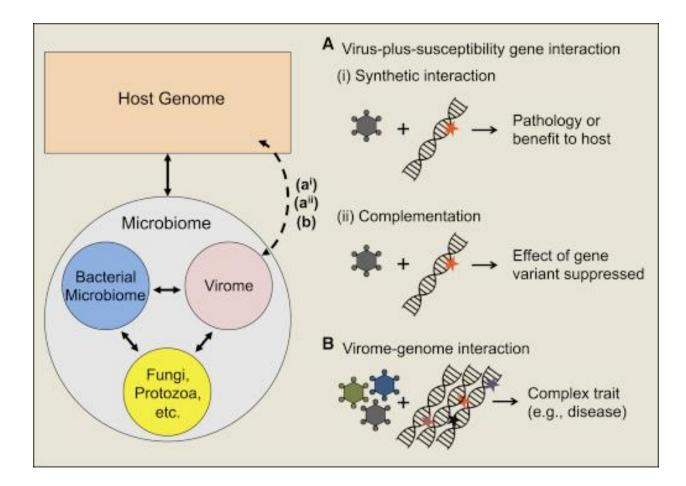


Nature Reviews | Microbiology

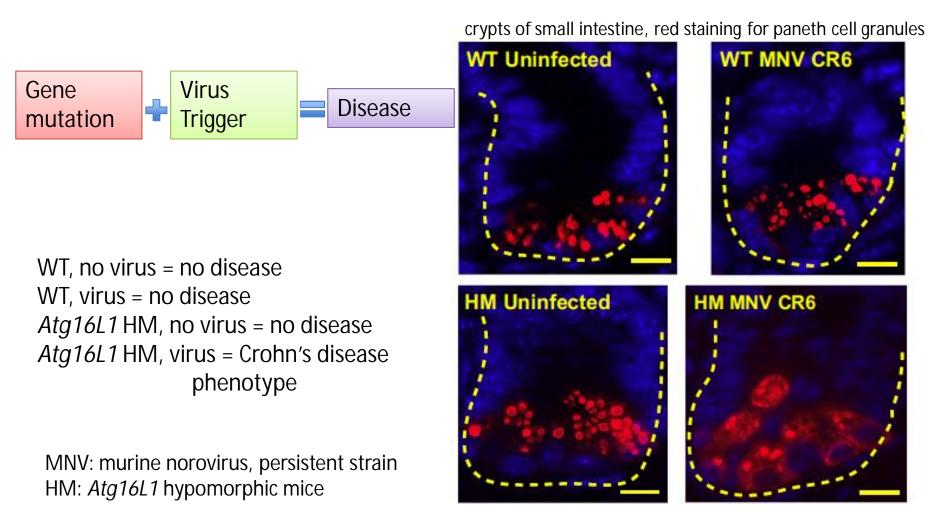
Grass requires a fungus, which in turn requires a virus to grow in geothermal soils of Yellowstone!

http://www.nature.com/nrmicro/journal/v9/n2/full/nrmicro2491.html

### Virome-genome interaction

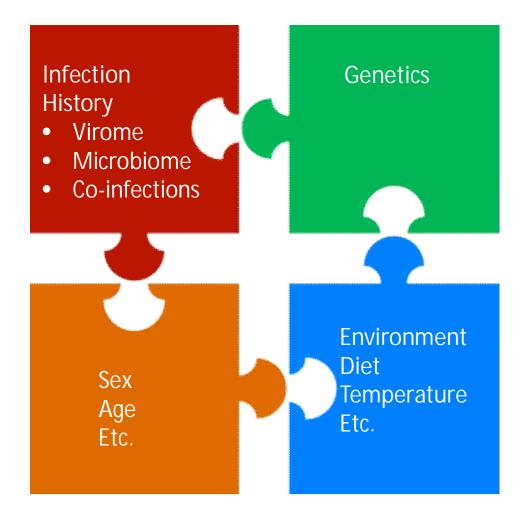


# Genetic deficiency plus viral infection required to cause disease

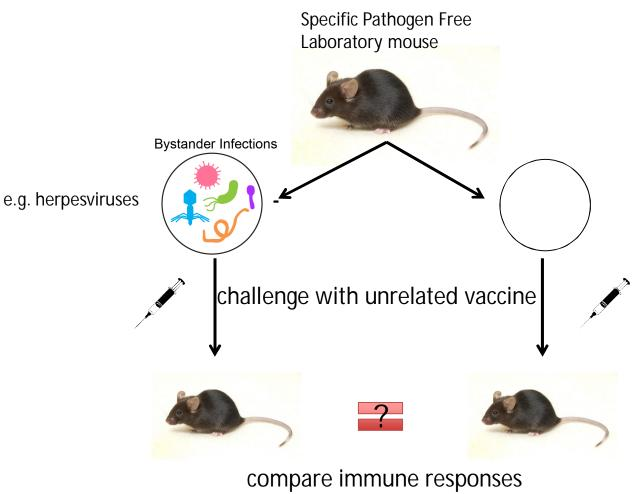


Cadwell, et al. Cell 2010

### Factors that influence the "basal" level of activation of an immune response and disease state.

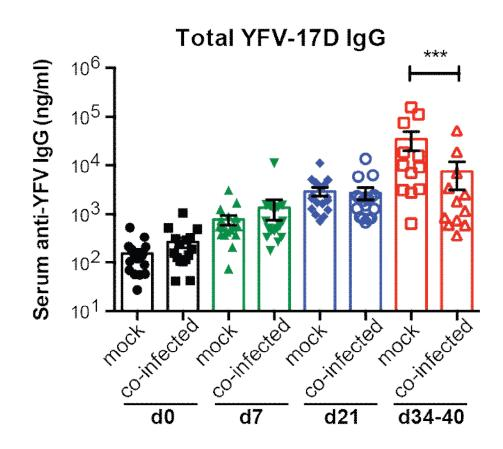


### Does the presence of bystander infections in mice change immune response to a vaccine?



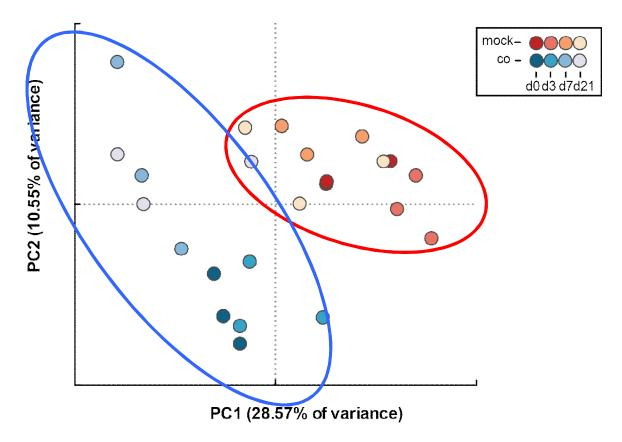
Reese, et al. Cell Host Microbe 2016.

# Co-infection leads to reduced antibody response following vaccination.



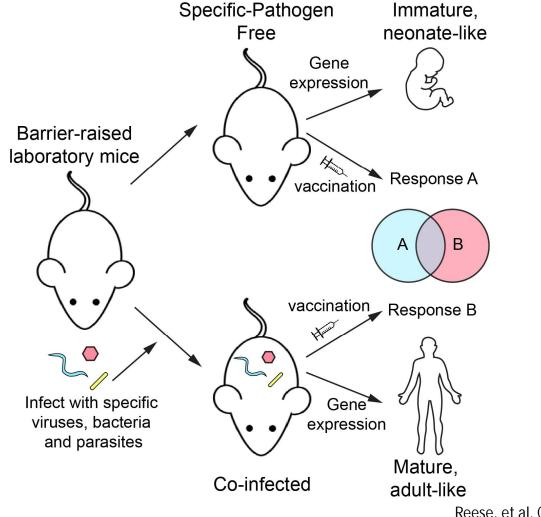
Reese, et al. Cell Host Microbe 2016.

### Gene expression is significantly different between co-infected and mock-infected mice.



Reese, et al. Cell Host Microbe 2016.

# Bystander infections may partially humanize the mouse immune system.



Reese, et al. Cell Host Microbe 2017. Tao and Reese. *Trends in Immunol.* 2017.



- Viruses are part of our microbiome
- Most viruses are not pathogens
- Persistent viruses play important roles in host biology independent of classic virologic disease
- Chronic herpesvirus infection may change host immune responses to bystander infections or challenges

### **Additional Reading**

The Scientist » November 2016 Issue » Features

### Viruses of the Human Body

Some of our resident viruses may be beneficial.

By Eric Delwart | November 1, 2016

## The good viruses: viral mutualistic symbioses

Marilyn J. Roossinck

NATURE REVIEWS MICROBIOLOGY

#### Immunity Review



VOLUME 9 FEBRUARY 2011 99

#### The Virome in Host Health and Disease

Ken Cadwell<sup>1,\*</sup>

<sup>1</sup>Kimmel Center for Biology and Medicine at the Skirball Institute, Department of Microbiology, New York University School of Medicine,

New York, NY 10016, USA \*Correspondence: ken.cadwell@med.nyu.edu http://dx.doi.org/10.1016/j.immuni.2015.05.003

Immunity 42, May 19, 2015 ©2015 Elsevier Inc. 805